



QUANTO-ANALYTICS offers relevant functions to analyze the usage of SAP Fiori Apps in the SAP Fiori Launchpad.

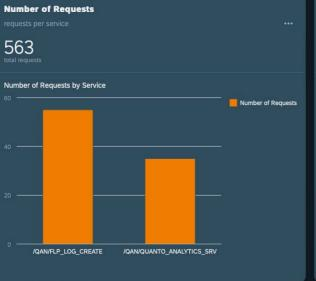
FACT SHEET

Using intelligent programs and logic, we collect the relevant data, analyze it and present it in a meaningful way. In this way, relevant patterns can be identified. The insights gained are the basis for important improvements to the user experience.

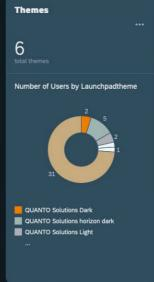


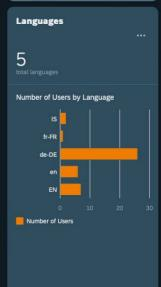
Errorlog			
3 K total errors			
Error Description	Service	Frequency	Last Occurred
No service found for namespace '/AIF/', name		1	Jan 8, 2023
No service found for namespace /SAP/, name		1	Jan 8, 2023
No service found for namespace '/AIF/', name		1	Jan 9, 2023
No service found for namespace /SAP/, name		1	Jan 9, 2023
No service found for namespace '/AIF/', name		1	Jan 10, 2023
No service found for namespace /SAP/, name		1	Jan 10, 2023
N			

User unique users per service 42 total unique users
Number of Users by Date 12 10 8 6 4 2 10 Jan Feb Mar Apr May Jun 2023 Number of Users













Benefits



FACT SHEET





All the information you need at a glance, right in the SAP Fiori Launchpad.



Clear visualization of all data in tables and charts, including drill-down.



Many options for filtering, sorting and grouping all data.



Provides comprehensive monitoring of errors, accesses, and behavior.



Higher user acceptance thanks to data-based optimization of the UI.



Higher productivity thanks to error-free workflows and better UX.







Features

QUANTO-ANALYTICS allows you to resolve not only the following questions.





Error-Log

What errors occurred where and how often?



Browser

Which browsers do users prefer?



Response Latency

What is the response time for the service?



Duration of Use

What applications are used for how long?



Requests

What services are invoked, how often, and when?



Response Size

What is the average size of the response?



Languages

What languages are in use and how often?



Call Location

Where was the Fiori launchpad called from?



Themes

Which themes are preferred by users?



User Count

What is the user count of the Fiori apps?









Final Facts

QUANTO-ANALYTICS is a perfect fit for SAP R/3, ECC and S/4HANA systems - whether onpremises or in the cloud.



Our monitoring and analysis solution is installed on the SAP Gateway. The front-end is provided either on the SAP Fiori front-end server of your SAP Gateway or alternatively on SAP NEO or SAP Cloud Foundry. Configuration is easy and user-friendly via the SAP Fiori Launchpad.

QUANTO-ANALYTICS is currently available in version 1.2. The functionality and user-friendliness of the product are continuously improved in collaboration with our customers.

QUANTO-ANALYTICS makes your UX a success.



SAP® Recognized Expertise

User Experience

Get in touch:

Martin Zaman
Manager UX
martin.zaman@quanto-solutions.de

quanto-solutions.de/quanto-analytics-de/





